




EUROPEAN PROGRAMME ERASMUS+ "LIVING BESIDE THE WATER"

Presentation of the school mascot-dolls

2nd meeting (virtual) in Ceska Lipa - CZECH REPUBLIC

March 2021





The European Commission's support
for the production of this publication
does not constitute an endorsement of the contents,
which reflect the views only of the authors,
and the Commission cannot be held responsible
for any use which may be made
of the information contained therein.

Presentation of the school mascot-dolls

The "Presentation of the school mascot-dolls" was one of the activities of the 2nd meeting (virtual) in Ceska Lipa - CZECH REPUBLIC in March 2021.

The pupils presented the mascot-dolls of their schools and described the used technique for their manufacturing.


Their presentations are the following:

Základní škola Dr. Miroslava Tyrše, Česká Lípa Erasmus+ LIVING BESIDE THE WATER

THE CZECH REPUBLIC MASCOT:

VODNÍK -WATER GOBLIN

The European Commission's support for the production of this publication does not constitute an endorsement of the contents, which reflect the views only of the authors, and the Commission cannot be held responsible for any use which may be made of the information contained therein.







VODNÍK- water goblin (water spirit, water spirit)













We cut a piece of wood and we painted the bottom as legs.



We prepared the pieces of fabric.



We used the blue fabric to sew the upper part of her outfit.

We sewed an elastic band in the upper part to bind the fabric.



We made a skirt of the red fabric and sewed in the elastic band in the same way. Then we put the skirt together with the upper part of the dress on a piece of wood.



We made the hands of white fabric, around which we sewed a strip of blue fabric.

Then we put them to the upper part of dress and covered them with sequins.



We cut the ribbon into the strips.



We attached them with pins to the polystyrene ball and thus created the head.



We drew lips with the red marker.



We drew eyebrows with the black marker.



Then we stuck her eyes and nose



Finally, we attached her head to the body.



Hat was the last part of our mascot. We used cardboard and a glue gun to make it. Green colour and ribbon has every 'Vodník'- The Water Goblin in our fairy tales.





Mascot of the Czech Republic- 'Vodník' Water Goblin





Gymnasio Peramatos Ioannina - GREECE










Erasmus + Program «Living beside the water»

Istituto Comprensivo Micheli - Bolognesi Scuola secondaria di I grado E.Fermi -CLASSE 3ºA



Our mascot dolls

Acknowledgment


"The European Commission's support for the production of this publication does not constitute an endorsement of the contents, which reflect the views only of the authors, and the Commission cannot be held responsible for any use which may be made of the information contained therein"





































Kauno Roku gimnazija Kaunas - LITHUANIA





Escola Secundaria Manuel Cargaleiro Amora - PORTUGAL










Presentation of our mascot doll



ERASMUS+ virtual meeting IES La Albericia (Spain) - March 2021

Disclaimer. The European Commission's support for the production of this publication does not constitute an endorsement of the contents, which reflect the views only of the authors, and the Commission cannot be held responsible for any use which may be made of the information contained therein.

Hello, this is Dropy, our "Living beside the water" project mascot.




















































Thanks a lot for your attention

